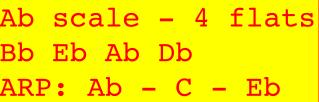
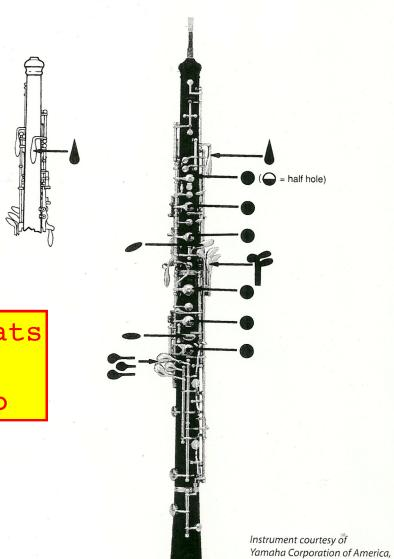
Instrument Care Reminders


Before putting your instrument back in its case after playing, do the following:


- Carefully remove the reed and blow air through it. Return to reed case.
- Gently twist apart the upper and lower sections. Drop a weighted swab through the lower section and pull it out the bell. Return the lower section and the bell to the case.
- Swab out the upper section or clean it with an oboe feather and return it to the case.



- o = Open
- Pressed down
- ⇒ = Half hole covered











Band and Orchestral Division



