Instrument Care Reminders

Person justing your instrument back in its case after playing, do the following:

- Remove the mouthplece and wipe it clean. Once a week, wash the mouthplece with warm tap water. Dry thoroughly,
- * Use the water key to empty water from the instrument. Blow air through it.
- Wipe off the instrument with a clean soft cloth. Return the instrument to its case.

Tuba valves occasionally need oiling. To oil your valves, simply:

- * This rew the valve at the top of the casing.
- Lift the valve half-way out of the casing.
- Apply a few drops of oil to the exposed metal valve.
- Carefully return the valve to its casing. When properly inserted, the top of the valve should easily screw back into place.


Be sure to grease the slides regularly. Your director will recommend special slide grease and valve oil, and will help you apply them when necessary.


CAUTION: If a slide, a valve or your mouthpiece becomes stuck, ask for help from your band director music dealer. Special tools should be used to revent damage to your instrument.


 \bigcirc = Open

Pressed down


Instrument courtesy of Yamaha Corporation of America, Band and Orchestral Division



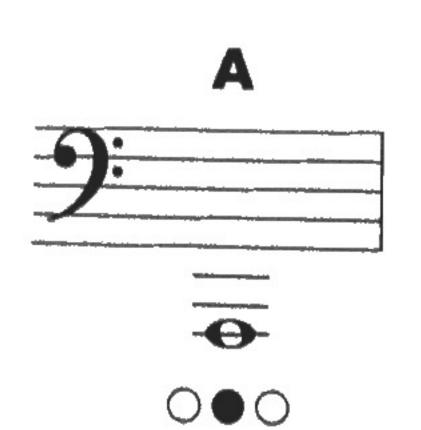


















FINGERING CHART

